MCCC Conference

Lisa Holscher, CCSI Jamie Scott, Scott Seeds / JAS Farms

15 March 2017





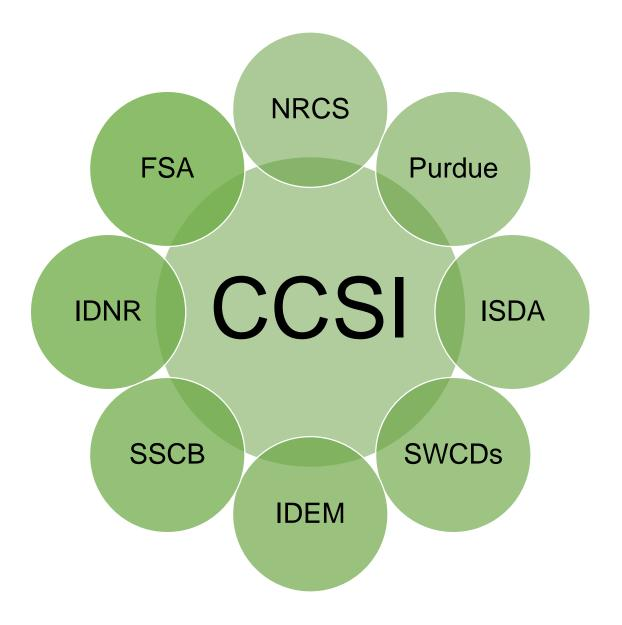
WHAT is CCSI?

How is it Funded?



| | Project Year | What it Funded | Total Project Costs | Partner 1 | Partner 2 | Partner 3 |
|---|------------------------|--|------------------------|----------------------------|--------------------------------|--|
| | Sept 2010 Dec 2011 | 1-1/2 FTE Technical | \$180,663 | \$90,316 Indiana NRCS | \$90,316 CWI | \$10,000 TNC (videos) |
| j | Sept 2011 Dec 2012 | 1-1/2 FTE Technical 2 WQ monitoring site equip. CCAs | \$433,335 | 325,001 Indiana NRCS | \$89,000 CWI | \$19,333.92 IASWCD, ISDA, others (in-kind) |
| | Sept 2012 Aug 2014 | 1-1/2 FTE Technical | \$355,646 | \$177,646 NWF | \$178,000 CWI | |
| ACTION AND AND AND AND AND AND AND AND AND AN | Sept 2012 Aug 2015 | Project Manager Sampling & Analysis Trainers 17 Research sites Case Studies, Public Report | \$1,795,759 | \$834,088 National NRCS | \$140,000 ISDA (not CWI) | \$124,000 Indiana Corn/Soy \$697,671 Purdue + other partners (in-kind) |
| THE REAL PROPERTY. | Sept 2014 Sept 2018 | Urban Soil Health Specialist Program Manager Conservation Agronomist Technical Speakers | \$884,332 | 450,999 Indiana NRCS | \$267,000 CWI | \$166,333 Marion SWCD, ISDA, and Others (Cash & in-kind) |
| 147 | June 2016 May 2019 | Director Communications Manager | \$490,950 | \$368,100 Indiana NRCS | \$75,000 CWI | \$47,850 IASWCD |
| | Totals | | \$4,013,105 | \$2,246,153 | \$839,317 | Over \$1,065,188 |

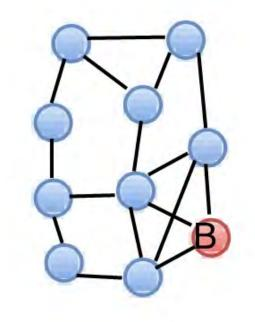






Source: LinkedIN

Conservation Cropping Systems Initiative – *Advancing Soil Health Systems*

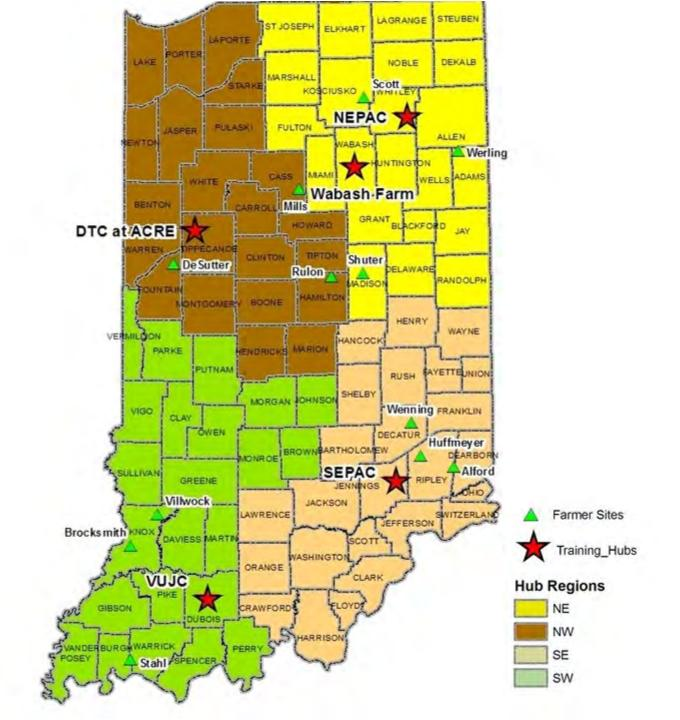


Social Network / Social Capital

- Vertical Boundary Spanning / Bracing
- Horizontal Boundary Spanning
- Expertise Spanning
- I deol ogi cal Spanni ng







Workshops and Field Days - since 2009

- Over <u>375</u> Workshops and Field Days since 2009 reaching over <u>19,000</u> individuals
- <u>52</u> Staff Training and CCA Workshops impacting over <u>2250</u> staff and ag professionals



Workshops and Field Days

... 2016

- Materially participated in <u>64</u> events, reaching over <u>3,000</u> farmers, landowners, staff, and ag professionals
- 8 SARE-CCSI Staff Training Workshops reaching 245 staff and ag professionals



More than "Standard" Field Days and Workshops

- Indi ana CCA Conference
- Indiana Hort Congress
- · National NoTill Conference
- Indiana TNC Board Meeting
- Webi nars
- Li ve-Streaming



Workshops and Field Days CCSI-SARE Train the Trainer Events

- Basics of Soil Health (odd years)
- Core Cover Crops
- Core Soil Health Systems
- Advanced Cover Crops (Commodity Crop Track)
- Advanced Cover Crops (Special ty Crop Track)
- Advanced Soil Health Systems (Commodity Crop Track)
- Advanced Soil Health Systems (Specialty Crop Track)
- 3 Day Soil Health Training (even years)
- NoTill Goof Plots
- Presentation and Media Skills



Holscher, Lisa - NRCS-CD, Petersburg, IN

Conservation Cropping Systems Initiative <iaswcd@iaswcd.ccsend.com> on behalf of From:

Conservation Cropping Systems Initiative <ccsi@iaswcd.org>

Wednesday, March 08, 2017 10:43 AM Sent: To: Holscher, Lisa - NRCS-CD, Petersburg, IN

Subject: CCSI: Soil Health Events Mar. 8

Having trouble viewing this email? Click here



Soil Health Events

Workshops and field days taking place in Indiana are listed below and are divided by Soil Health Hub region, webinars and out-of-state.

To learn more about an event, click on the event's name.

These and many more events are listed on the CCSI Soil Health Calendar.

This service is provided by the Conservation Cropping Systems Initiative.

Mar. 8 - May 2



Healthy soil from a river bottom field in southern Indiana.

New Events

- . NE Porter County SWCD Soil Health Field Day, Mar. 28, Kouts, IN
- SE Core Soil Health Systems, Apr. 11, Butlerville, IN
- SW Core Soil Health Systems, Apr. 13, Jasper, IN

Indiana Events

- SE 24th Annual No-Till Breakfast, Mar. 9, Holton, IN
- SE Conservation Tillage Breakfast & Workshop, Mar. 11, Brookville, IN

1

SW - Soil Health Workshop, Mar. 16, Greencastle, IN

- . NW Core Cover Crops, April 4, West Lafayette, IN
- NE Core Cover Crops, April 6, Columbia City, IN
- · NW Indiana Forage Council Annual Meeting and Seminar, Mar. 20, Fishers, IN

Out of State Events

· 2017 Midwest Cover Crop Council Annual Meeting, March 15, Grand Rapids, MI

Webinars

- Manure and Cover Crops, Mar. 9
- Soil Health Economics: A Farmer's Perspective, Mar. 14
- Soil Health for Non-Operating Land Owners, Apr. 11
- Neonicotinoid Insecticides: Efficacy and Best Management Practices, Apr. 27

About CCSI

The Conservation Cropping Systems Initiative (CCSI) is a statewide project that works to connect and enhance soil health efforts in Indiana. Visit our website, Twitter, or Facebook for more information.

To have your event listed on the Soil Health Calendar, contact your local Hub Team or email ccsi@iaswcd.org.

The information contained here is by no means all inclusive of the information regarding the events listed. Detailed information may be obtained by following the included links and/or other resources.

Join Our Mailing List!

Indiana Association of Soil and Water Conservation Districts, 225 S. East St, Suite 740, Indianapolis, IN 46202

> SafeUnsubscribe™ lisa.holscher@in.nacdnet.net Forward this email | Update Profile | About our service provider Sent by ccsi@iaswcd.org in collaboration with



Try it free today



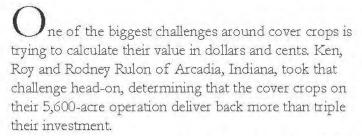
Partner Projects 2017

- Collaborative Communications Strategies
- Women 4 the Land
- Indiana Nutrient Management / Soil Health Task Force"
- INField Advantage
- Vo-Ag Curriculum Development (Purdue Extension SARE)
- Retailer Trainings (pilot)
- Indi ana Water Resources Association
- SARE Professional Development Programming



A 321% Return On Investment

Ken, Roy, and Rodney Rulon - Arcadia, Indiana



"We've been able to confirm for ourselves the value of cover crops," says Rodney. "We have fewer reservations about spending money on cover crops. We've been much more committed to follow this through, even when you're signing that check for seed. It's a lot easier to stay the course and a lot easier to invest the money when you can put numbers to the benefits."

The Rulons have been planting cover crops for more than a decade. In 2009, Rulon Enterprises started a strip trial on their farm in cooperation with Purdue University and the USDA Natural Resources Conservation



Rodney Rulon is the first to agree that cover crops represent a significant investment. The Rulons' cover crop seed and seeding bill topped \$90,000 in late 2014 on just over 3,500 acres.

That worked out to \$14 per acre in seed and \$11.73 in planting costs, which included aerial seeding fees, tractor hours, labor, fuel, and planter wear and repair.

Yield Boost

Though the Rulons emphasize maximizing profitability over maximizing yields, their yields tend to be 13 to 14% higher than county average for both corn and soybeans across the farm. During drought years, the Rulons' yields were 130% of the county average, an edge they attribute to healthy no-tilled, cover-cropped soils.

In fact, the Rulons charted a three-year average yield advantage of 7.1 bushels of corn and 2 bushels of soybeans following cover crops, compared to no-till without covers. In 2013, a dry secon following the withering 2012 drought, the





CCSI 2017 Plans and Pilots

- Curated Image Library
- Collaborative Communications Plan
- Articles for Newsletters
- On-line Support Forum similar to Ag-Talk









Conservation Cropping Systems Initiative – *Advancing Soil Health Systems*



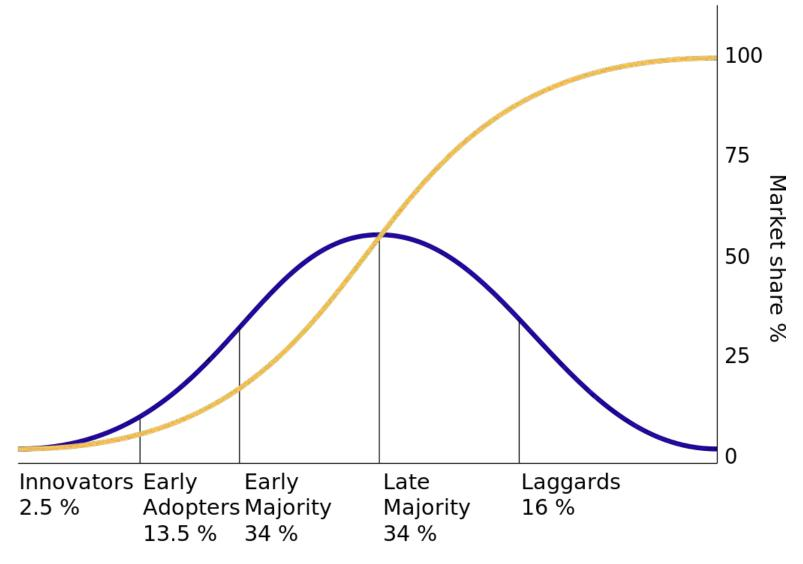


Conservation Cropping Systems Initiative – *Advancing Soil Health Systems*



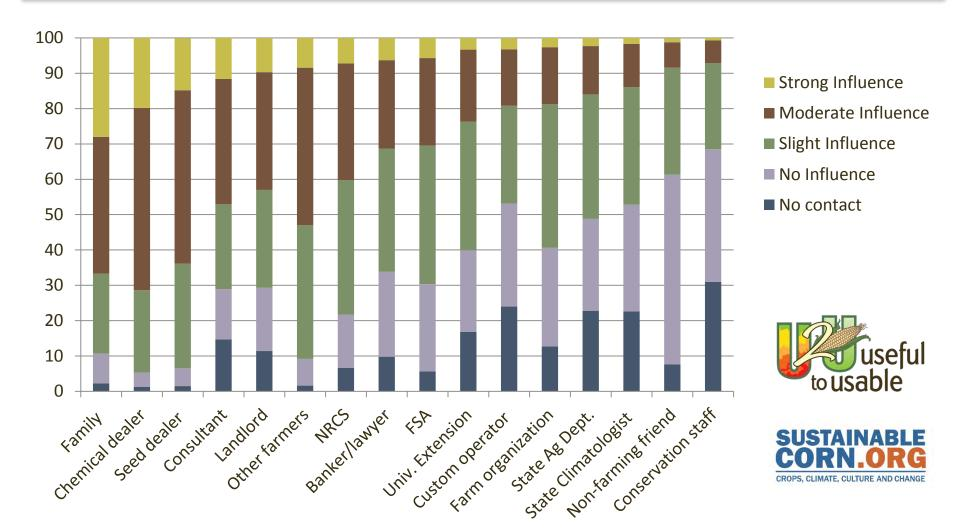



Conservation Cropping Systems Initiative – Advancing Soil Health Systems






Q: Please indicate how influential the following groups and individuals are when you make decisions about agricultural practices and strategies




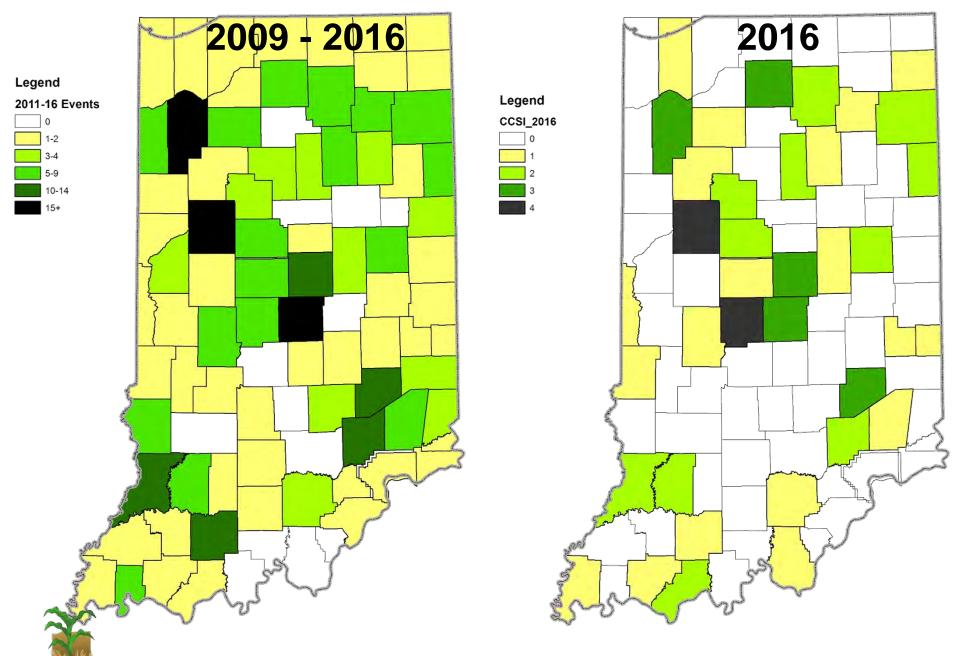


Conservation Cropping Systems Initiative – Advancing Soil Health Systems

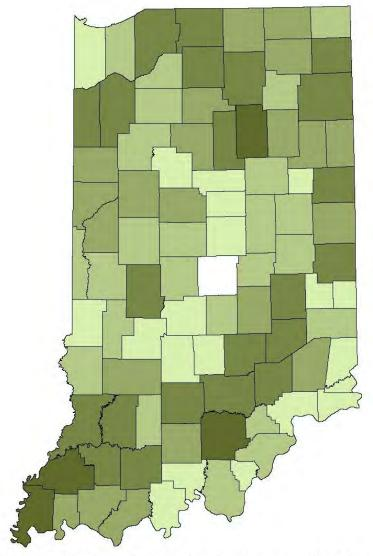


Conservation Cropping Systems Initiative – Advancing Soil Health Systems

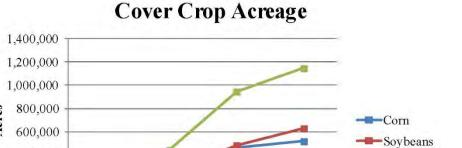




Conservation Cropping Systems Initiative – *Advancing Soil Health Systems*



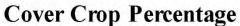
*Note: Darker colors indicate counties that reported a greater percentage of combined corn and soybean acres utilizing cover crops in 2015.



2014

2015

---Combined



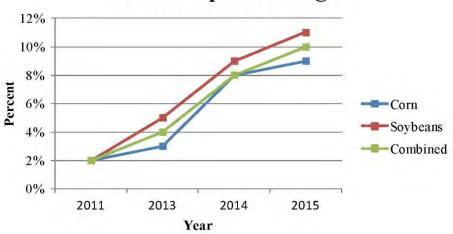
Year

2013

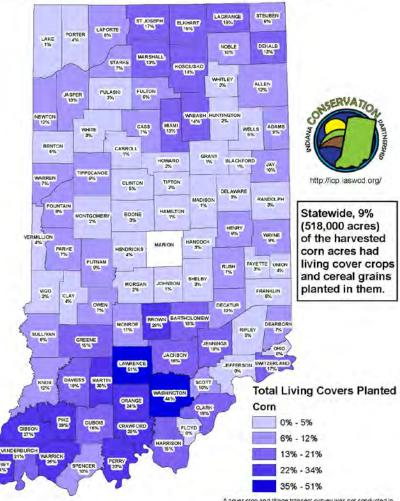
400,000

200,000

2011



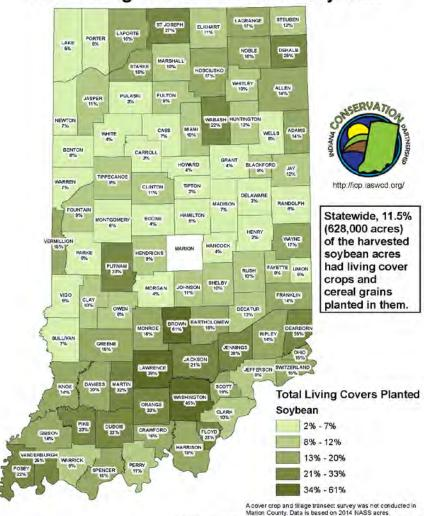
2015 Living Covers Planted in Corn



A cover crop and tillage transect survey was not conducted in Marion County. Data is based on 2014 NASS acres.

For more information, visit the Conservation Tillage Program web page at http://www.in.gov/isda/2383.htm, or contact the indiana State Department of Agriculture at ISDANutrientReduction@isda.in.gov.

2015 Living Covers Planted in Soybean



April 7, 2016 Deb Fairhurst, ISDA Program Manager For more information, visit the Conservation Tillage Program web page at http://www.in.gov/isda/2383.htm, or contact the Indiana State Department of Agriculture at ISDANutrientReduction@isda.in.gov.

April 7, 2016 Deb Fairhurst, ISDA Program Manager

Sampling by the Numbers ... 2016

- Over <u>1500</u> individual soil and plant samples pulled
- 17 original CCSI Replicated Strip Trials - 148 treatment strips
- 7 new conventionally-tilled sites
- 5 different funding sources for sampling alone!



... More on Research

- In-depth analysis of current results and Interim Reports
- CCSI sites are now part of USDA-NRCS National Soil Health Division project to calibrate soil health tests
- Special Projects
 - Vole Pressure
 - Cover Crops and Deer Herd Health
 - SCN and Weed Suppression
- Purdue-CCSI-TNC: Outreach through Ag Retailers



Other Research Projects...

- 7 "conventional comparison sites" for Joern study on highly disturbed soils (Reclaimed Mineland is also part of this)
- Identify and enroll cooperators in Tyner Cover Crop Economic Studies
- SARE-Purdue Extension VoAg Outreach Grant



2016 By the Numbers...

- 24,000 Total Daily FaceBook page reach.
- 49,750 Total FaceBook impressions
- Fans from <u>27</u> countries and <u>5</u> continents

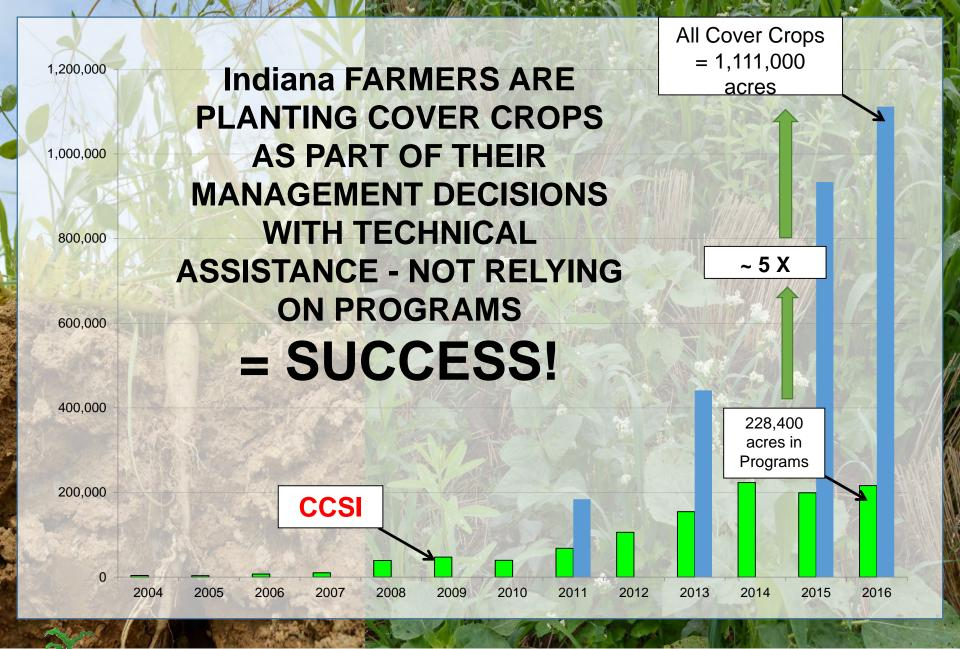




2016 By the Numbers...

- Over 1000 Twitter followers from over 32 countries... and all continents except Antarctica
- Over <u>300</u> new followers in 2016.
- \bullet Over 30% of Tweets retweeted since May 2012
- Potential reach of 11 million







Cover Crops – an Indicator of Success

2011 - 184,000 acres of cover crops 68,000 funded by cost share

2016 - 1.1 million acres
228,000 funded by cost share

Indiana TNC Goal:
5 million acres by 2025



Thank You

Lisa Holscher

lisa.Holscher@in.nacdnet.net

Jamie Scott

jasfarm@aol.com *

*Guaranteed to be checked at least 1x/year







